

SkyLine ChillS Blast Chiller-Freezer 6GN1/1 30/30 kg, Remote



727733 (EBFA61RTE)

Skyline ChillS Blast Chiller Freezer 30/30kg, 6 GN 1/1 or 600x400mm (12 levels pitch 30mm) with touch screen control, Top and remote refrigerating Unit

Short Form Specification

Item No.

- Blast chiller freezer with high resolution full touch screen interface, multilanguage.
- For 6 GN 1/1 or 600x400 trays. Up to 8 ice cream basins (360x250x80h mm).
- Load capacity: chilling 30 kg; freezing 30 kg.
- OptiFlow air distribution system to achieve maximum performance with 7 fan speed levels.
- Chilling/Freezing modes: Automatic (10 food families with 100+ different pre-installed variants); Programs (a maximum 1000 programs can be stored and organized in 16 different categories); Manual (soft chilling, hard chilling, freezing, holding, turbo cooling and lite hot cycles); Specialistic Cycles (Cruise chilling, proving, retarded proving, fast thawing, Sushi&Sashimi, Sous-Vide chilling, ice-cream, yogurt and chocolate).
- Special functions: MultiTimer chilling/freezing, Make-it-Mine to customize interface, SkyHub to customize homepage, agenda MyPlanner, SkyDuo connection to SkyLine ovens.
- Remaining time estimation for probe-driven cycles based on artificial intelligence techniques (ARTE 2.0).
- Automatic and manual defrosting and drying.
- USB port to download HACCP data, programs and settings. Connectivity ready.
- 3-point multi sensor core temperature probe.
- Stainless steel construction throughout.
- Internal rounded corners.
- Remote refrigeration unit (optional accessory).
- R452a refrigerant gas.
- Performance guaranteed at ambient temperatures of +43°C (Climatic class 5).

Main Features

- Blast Chilling cycle: 30 kg from +90°C up to + 3°C.
- X-Freeze cycle: ideal for blast freezing all kinds of food (raw, half or fully cooked).
- Lite-Hot cycle: ideal for soft heating preparations.
- Turbo cooling: chiller works continuously at the desired temperature; ideal for continuous production.
- Automatic mode including 10 food families (meat, poultry, fish, sauces and soup, vegetables, pasta/rice, bread, savory and sweet bakery, dessert, beverage fast cooling) with 100+ different preinstalled variants. Through Automatic Sensing Phase the blast chiller optimizes the chilling process according to size, quantity and type of food loaded to achieve the selected result. Real time overview of the chilling parameters. Possibility to personalize and save up to 70 variants per family.
- Cycles+:
- Cruise Cycle (Patented EP1716769B1 and related family) automatically sets the parameters for the quickest and best chilling (it works with probe)
- Proving
- Retarded Proving
- Fast Thawing
- Sushi&Sashimi (anisakis-free food)
- Chill Sous-vide
- Ice Cream
- Yogurt
- Chocolate
- Programs mode: a maximum of 1000 programs can be stored in the blast chiller's memory, to recreate the exact same high standard at any time. The programs can be grouped in 16 different categories to better organize the menu. 16-step chilling programs also available.
- MultiTimer function to manage up to 20 different chilling cycles at the same time, improving flexibility and ensuring excellent results. Can be saved up to 200 MultiTimer programs.
- OptiFlow air distribution system to achieve maximum performance in chilling/heating eveness and temperature control thanks to a special design of the chamber combined with high precision variable speed fan.
- Fan with 7 speed levels. Fan stops in less than 5 seconds when door is opened.
- 3-point multi sensor core temperature probe for high precision and food safety.
- 6-point multi sensor core temperature probe for maximum precision and food safety (optional accessory).
- Remaining time estimation for probe-driven cycles based on artificial intelligence techniques (ARTE 2.0 Patented US7971450B2 and related family) for an easier planning of the activities.
- Customizable pre-cooling and pre-heating functions.
- Automatic and manual defrosting and drying.
- Performance guaranteed at ambient temperatures of +43°C (Climatic class 5).
- Freezing cycle: 30 kg from 90°C up to -41°C.
- Multi-purpose internal structure suitable for







gastronorm, bakery trays or ice-cream basins.

Construction

- Remote refrigeration unit (optional accessory).
- Solenoid valve to automatically manage the gas pressure in the thermodynamic circuit.
- Main components in 304 AISI stainless steel.
- Evaporator with antirust protection.
- Motors and fan waterproof protected IP54.
- Hygienic internal chamber with all rounded corners for easy cleaning.
- Removable magnetic gasket door with hygienic design.
- Ventilator swinging hinged panel for access to the evaporator for cleaning.
- Door stopper to keep the door open in order to avoid the formation of bad smells (kit available to be mounted on site, depending on preferred door hinge).
- Automatic heated door frame.

User Interface & Data Management

- High resolution full touch screen interface (translated in more than 30 languages) - color-blind friendly panel.
- Pictures upload for full customization of cycles.
- Make-it-mine feature to allow full personalization or locking of the user interface.
- SkyHub lets the user group the favorite functions in the homepage for immediate access.
- MyPlanner works as an agenda where the user can plan the daily work and receive personalized alerts for each task.
- With SkyDuo the Oven and the Blast Chiller are connected to each other and communicate in order to guide the user through the cook&chill process optimizing time and efficiency (requires optional accessory).
- USB port to download HACCP data, share chilling programs and configurations.
- Connectivity ready for real time access to connected appliances from remote and HACCP monitoring (requires optional accessory).
- Trainings and guidances supporting materials easily accessible by scanning QR-Code with any mobile device.
- Automatic consumption visualization at the end of the cycle.

Sustainability



- Human centered design with 4-star certification for ergonomics and usability.
- Holding at +3 °C for chilling or -22 °C for freezing, automatically activated at the end of each cycle, to save energy and maintain the target temperature (manual activation is also possible).











• 1 of Worktop for 6 GN 1/1 blast chiller

Included Accessories

| freezer | | |
|--|------------|--|
| | PNC 880582 | |
| Optional Accessories | | |
| Bakery/pastry grid for blast chiller, lengthwise (600x400mm) | PNC 880294 | |
| Stacking kit for 6 GN 1/1 oven on 6 GN 1/1 blast chiller freezer - 100mm height | PNC 880565 | |
| 6-sensor probe for blast chiller freezer | PNC 880566 | |
| Kit of 3 single sensor probes for blast chiller/freezers | PNC 880567 | |
| Air remote refrigerating unit for 6 GN 1/1 blast chiller freezer - R452A | PNC 880577 | |
| Worktop for 6 GN 1/1 blast chiller freezer | PNC 880581 | |
| 3-sensor probe for blast chiller freezer | PNC 880582 | |
| 5 stainless steel runners for 6 & 10 GN 1/1 blast chiller freezer | PNC 880587 | |
| Flanged feet for blast chiller freezer | PNC 880589 | |
| Water remote refrigerating unit for 6 GN 1/1 blast chiller freezer - R452A | PNC 880603 | |
| 4 wheels for blast chiller tower execution with oven | PNC 880676 | |
| 4 wheels for blast chiller freezer | PNC 881284 | |
| Pair of AISI 304 stainless steel grids, GN 1/1 | PNC 922017 | |
| AISI 304 stainless steel grid, GN 1/1 | PNC 922062 | |
| AISI 304 stainless steel bakery/pastry grid 400x600mm | PNC 922264 | |
| Connectivity hub (SIM) Router Ethernet WiFi + 4G (UE) | PNC 922399 | |
| • Connectivity hub (LAN) Router Ethernet + WiFi | PNC 922412 | |
| IoT module for OnE Connected and SkyDuo (one IoT board per appliance - te connect even to black chiller for | PNC 922421 | |

PNC 880581





to connect oven to blast chiller for

• Connectivity router (WiFi and LAN)

chiller freezer for Cook&Chill process. The kit includes 2 boards and cables.

• Tray rack with wheels, 6 GN 1/1, 65mm

• Tray rack with wheels, 5 GN 1/1, 80mm

Bakery/pastry tray rack with wheels 400x600mm for 6 GN 1/1 oven and blast chiller freezer, 80mm pitch (5

oven and blast chiller freezer

• Probe holder for liquids

• SkyDuo Kit - to connect oven and blast PNC 922439

• Trolley for slide-in rack for 6 & 10 GN 1/1 PNC 922626

Cook&Chill process).

Not for OnE Connected

pitch

pitch

runners)





PNC 922435

PNC 922600

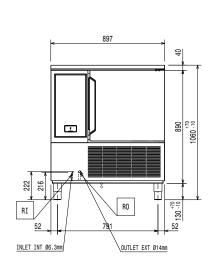
PNC 922606

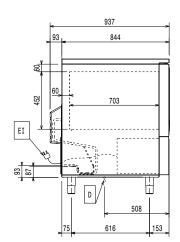
PNC 922607

PNC 922714

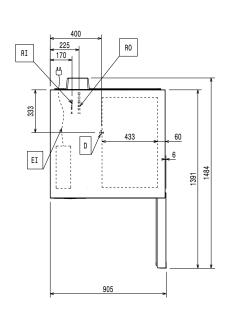


SkyLine ChillS Blast Chiller-Freezer 6GN1/1 30/30 kg, Remote





Drain Electrical inlet (power) ΕI Refrigerant Outlet



Electric

Front

Side

Top

Supply voltage:

727733 (EBFA61RTE) 220-240 V/1 ph/50/60 Hz

Electrical power max.: 0.97 kW Healing power: 0.97 kW

Circuit breaker required

Water:

Drain line size: 1"1/2

Installation:

Clearance: 5 cm on sides and back. Please see and follow detailed installation instructions

provided with the unit

Capacity:

Max load capacity: 30 kg

Number and type of grids: 6 (GN 1/1; 600x400) Number and type of basins: 8 (360x250x80h)

Key Information:

Door hinges: Right Side External dimensions, Width: 897 mm 937 mm External dimensions, Depth: 1060 mm External dimensions, Height: Net weight: 155 kg Shipping weight: 128 kg Shipping volume: 1.28 m³

Refrigeration Data

Remote refrigeration unit required.

Compatible refrigerant gas: R404A; R452A AIR

Condenser cooling type: Suggested refrigeration

2970 W power:

Condition at evaporation

-20 °C temperature:

Condition at condensation

temperature: 40 °C

Condition at ambient

30 °C temperature:

Connection pipes (remote) -

16 mm outlet:

Connection pipes (remote) -

9.5 mm

Note: Refrigeration power calculated at a distance of 20 linear mt.

ISO Certificates

ISO 9001; ISO 14001; ISO ISO Standards: 45001; ISO 50001

SkyLine ChillS Blast Chiller-Freezer 6GN1/1 30/30 kg, Remote





